

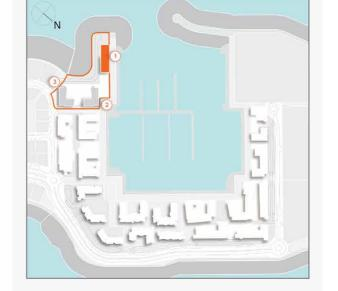




1 BEDROOM BUILDING 1 APARTMENT TYPE 1 LEVEL 1,2,3,4







1	UNIT NO.		SUITE AREA		BALCONY AREA		TOTAL AREA	
			SQM	SQFT	SQM	SQFT	SQM	SQFT
103	203	303	00.05	740.47	0.00	75.04	75.04	047.44
403		68.95	742.17	6.99	75.24	75.94	817.41	

04 05 06 07 08 03 02 01 10 09 08

04 05 06 07 08 03 02 01 10 09 08

LEVEL 6

LEVEL 5

05 06 07 08 09 04 03 x 02 01 x 12 1110

LEVEL 4

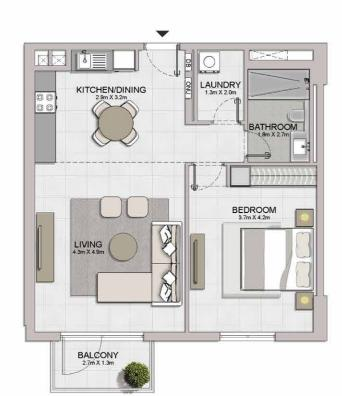
05 06 07 08 09 04 03 02 01 12 110

LEVEL 3

05 06 07 08 09 04 03 02 01 12 1110

LEVEL 2

1 BEDROOM BUILDING 1 APARTMENT TYPE 2 LEVEL 2,3,4,5,6

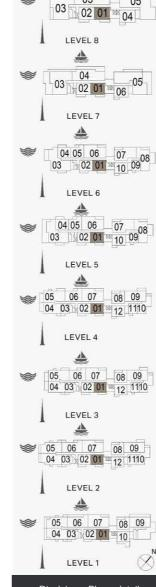




ı	UNIT NO),		SUITE AREA		BALCONY AREA		TOTAL AREA	
		SQM	SQFT	SQM	SQFT	SQM	SQFT		
211	311	411	68 84	740.00	4.27	45.96	73.11	786 95	
509	609		00.04	740.99	4.21	45.96	73.11	/00.90	

Disclaimer: Plans, details and unit orientation included are indicative only and are subject to change by the developer/seller at its sole discretion without notice and/or liability. All images, including features, finishes, furnishings, view and scale are illustrative only. Final areas, orientation, dimensions, layout and materials may differ from those stated.

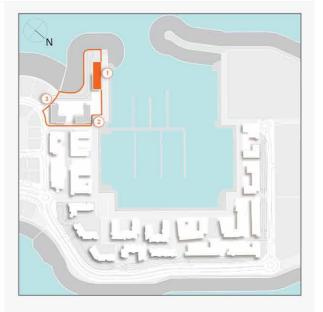
PORT DE LA MER Le Ciel







APARTMENT TYPE 1 LEVEL 1,2,3,4,5,6,7,8



UNIT NO.			JITE REA		BALCONY AREA		TOTAL AREA	
			SQM	SQFT	SQM	SQFT	SQM	SQFT
101	201	301						
401	501	601	104.37	1123.43	13.97	150.37	118.34	1273.80
	701							
	801		104.35	1123.21	13.97	150.37	118.32	1273.59

LEVEL 8

04 05 06 07 08 03 02 01 10 09

04 05 06 07 08 03 02 01 10 09 08

LEVEL 6

LEVEL 5

05 06 07 08 09 04 03 02 01 12 1110

LEVEL 4

LEVEL 3

LEVEL 2

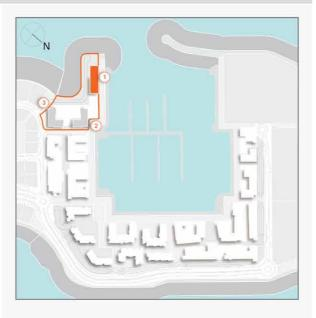
04 03 02 01 12 1110

05 06 07 08 09 04 03 02 01 12 1110

2 BEDROOM BUILDING 1 -

APARTMENT TYPE 2 LEVEL 1,2,3,4,5,6,7,8





i	UNIT NO).		JITE REA		CONY		TAL REA
			SQM	SQFT	SQM	SQFT	SQM	SQFT
102	202	302						
402	502	602	104.05	1119.98	13.97	150.37	118.02	1270.36
	702						Unice Succession	
	802		104.00	1119.45	13.97	150.37	117.97	1269.82

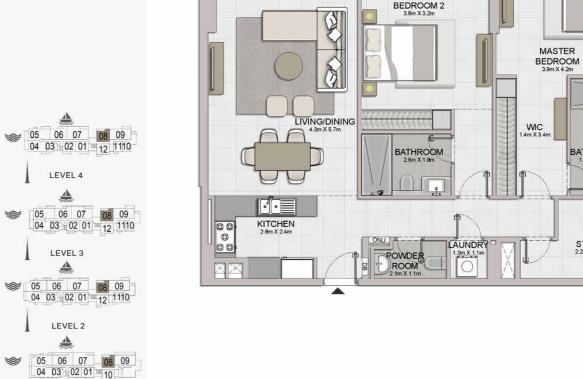


LEVEL 1



APARTMENT TYPE 3 LEVEL 1,2,3,4





BALCONY 8.0m X 1.7m

9	JNIT NO),	1 6	SUITE AREA		BALCONY AREA		TOTAL AREA	
		SQM	SQFT	SQM	SQFT	SQM	SQFT		
108	208	308	440.00	4044.04	15 93	272.17	400.70	4000.00	
408		112.86	1214.81	15.93	171.47	128.79	1386.28		

Disclaimer: Plans, details and unit orientation included are indicative only and are subject to change by the developer/seller at its sole discretion without notice and/or liability. All images, including features, finishes, furnishings, view and scale are illustrative only. Final areas, orientation, dimensions, layout and materials may differ from those stated.

Disclaimer: Plans, details and unit orientation included are indicative only and are subject to change by the developer/seller at its sole discretion without notice and/or liability. All images, including features, finishes, furnishings, view and scale are illustrative only. Final areas, orientation, dimensions, layout and materials may differ from those stated.

MASTER

BATHROOM

1.8m X 3.4m

LEVEL 8

LEVEL 7

LEVEL 6

LEVEL 5

LEVEL 4

05 06 07 08 09 04 03 02 01 12 1110

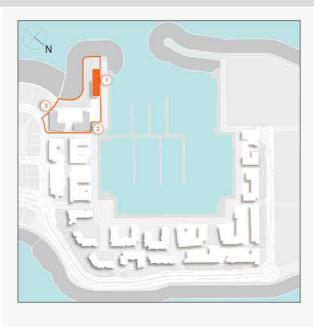
LEVEL 3

LEVEL 2

05 06 07 08 09 04 03 02 01 12 1110

04 05 06 07 09 03 3 02 01 10 09 2 BEDROOM BUILDING 1 - APARTMENT TYPE 4 LEVEL 2,3,4,5,6,7,8





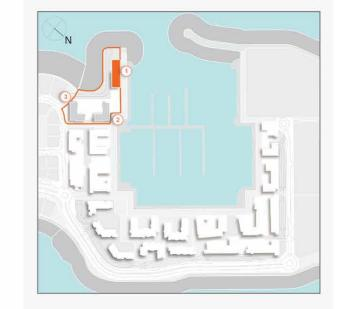
UNIT NO.		SUITE AREA		BALCONY AREA		TOTAL AREA		
			SQM	SQFT	SQM	SQFT	SQM	SQFT
12	312	412						
10	610	706	104.45	1124.29	7.33	78.90	111.78	1203.19
	804							

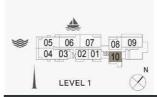
Disclaimer: Plans, details and unit orientation included are indicative only and are subject to change by the developer/seller at its sole discretion without notice and/or liability. All images, including features, finishes, furnishings, view and scale are illustrative only. Final areas, orientation, dimensions, layout and materials may differ from those stated.

PORT DE LA MER Le Ciel

2 BEDROOM BUILDING 1 APARTMENT TYPE 4A
- LEVEL 1







UNIT NO.	E13	JITE REA		CONY REA	1,000	OTAL REA
	SQM	SQFT	SQM	SQFT	SQM	SQFT
110	104.45	1124.29	31.59	340.03	136.04	1464.32

LEVEL 4

05 06 07 08 09 04 03 02 01 12 110

LEVEL 3

LEVEL 2

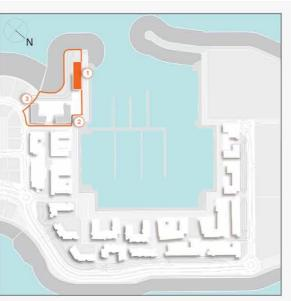
BEDROOM 4.1m X 4.3m

BEDROOM 2 3.9m X 3.2m

2 BEDROOM **BUILDING 1**

APARTMENT TYPE 5 LEVEL 2,3,4





SUITE SQM SQFT

210 310 410 124.63 1341.51

3750,075	CONY	11/20	TAL REA
SQM	SQFT	SQM	SQFT
9.36	100.75	133.99	1442.26

Disclaimer: Plans, details and unit orientation included are indicative only and are subject to change by the developer/seller at its sole discretion without notice and/or liability. All images, including features, finishes, furnishings, view and scale are illustrative only. Final areas, orientation, dimensions, layout and materials may differ from those stated.

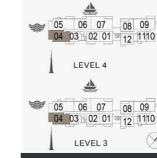
PORT DE LA MER Le Ciel

2 BEDROOM **BUILDING 1**

APARTMENT TYPE 6 LEVEL 3,4

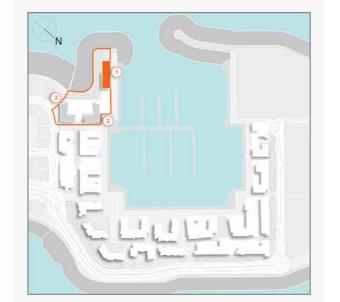






9	UNIT NO.	SUITE AREA		BALCONY AREA		TOTAL AREA	
		SQM	SQFT	SQM	SQFT	SQM	SQFT
304	404	149.65	1610.82	35.34	380.40	184.99	1991.22

2 BEDROOM BUILDING 1 APARTMENT TYPE 7
- LEVEL 5,6



* [04 05 06 07 3 × 02 01 × 10	08
	LEVEL 6	
* [0:	04 05 06 07 3 02 01 10	0908
İ	LEVEL 5	$\bigotimes_{\mathbf{N}}$



Disclaimer: Plans, details and unit orientation included are indicative only and are subject to change by the developer/seller at its sole discretion without notice and/or liability. All images, including features, finishes, furnishings, view and scale are illustrative only. Final areas, orientation, dimensions, layout and materials may differ from those stated.

MASTER

BEDROOM 4.0m X 5.7m

BATHROOM

BALCONY 8.0m X 1.7m

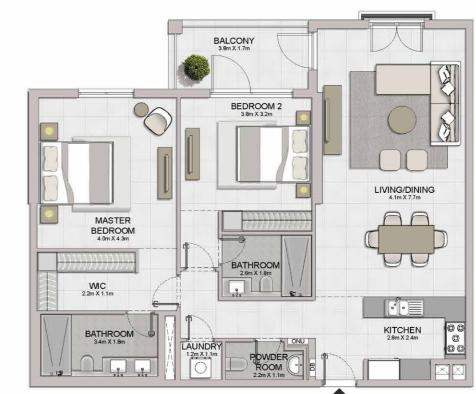
LIVING/DINING 4.1m X 5.7m

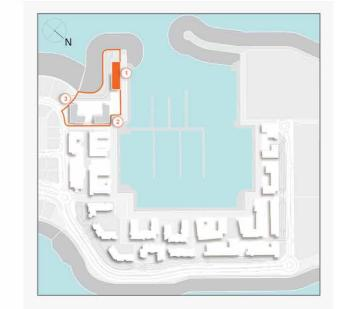
KITCHEN 2.9m X 2.4m BEDROOM 2 3.8m X 3.2m

BATHROOM 2.6m X 1.8m

PORT DE LA MER Le Ciel

2 BEDROOM BUILDING 1 APARTMENT TYPE 8 LEVEL 5,6



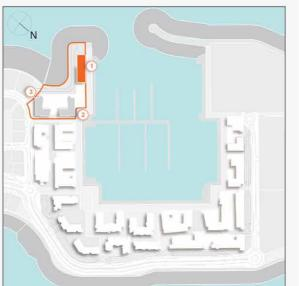




	UNIT NO.	700	SUITE AREA		BALCONY AREA		TOTAL AREA	
		SQM	SQFT	SQM	SQFT	SQM	SQFT	
505	605	113.37	1220.30	7.65	82.34	121.02	1302.65	

APARTMENT TYPE 1A LEVEL 1





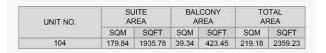
		4			
*	05	06	07	08	09
	04	03 🖟 (07 02 01	12	1110

UNIT	UNIT NO.	SUITE AREA		BALCONY AREA		TOTAL AREA	
		SQM	SQFT	SQM	SQFT	SQM	SQFT
20	4	179.84	1935.78	27.58	296.87	207.42	2232.65

TERRACE 20m X 7,6m BALCONY 2.7m X 1.3m







Disclaimer: Plans, details and unit orientation included are indicative only and are subject to change by the developer/seller at its sole discretion without notice and/or liability. All images, including features, finishes, furnishings, view and scale are illustrative only. Final areas, orientation, dimensions, layout and materials may differ from those stated.

BALCONY 2.7m X 1.3m

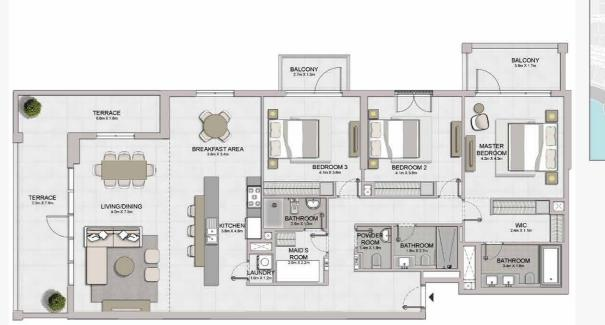


UNIT NO.	550	JITE REA	2000	CONY REA	TOTAL AREA	
	SQM	SQFT	SQM	SQFT	SQM	SQFT
205	180.74	1945.47	28.38	305.48	209.12	2250.95

Disclaimer: Plans, details and unit orientation included are indicative only and are subject to change by the developer/seller at its sole discretion without notice and/or liability. All images, including features, finishes, furnishings, view and scale are illustrative only. Final areas, orientation, dimensions, layout and materials may differ from those stated.

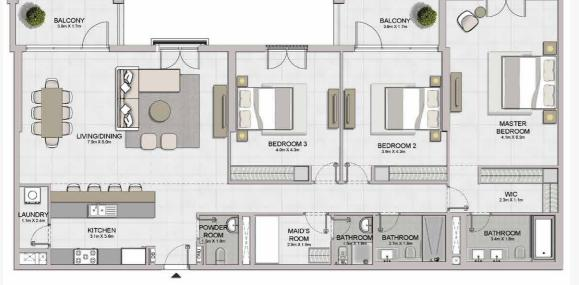
PORT DE LA MER Le Ciel

3 BEDROOM BUILDING 1 APARTMENT TYPE 2A
- LEVEL 1









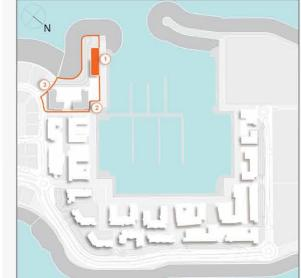
UNIT NO.	57.0	JITE REA	50000	CONY	TOTAL AREA	
	SQM	SQFT	SQM	SQFT	SQM	SQFT
206	181.59	1954.62	15.45	166.30	197.04	2120.92

Disclaimer: Plans, details and unit orientation included are indicative only and are subject to change by the developer/seller at its sole discretion without notice and/or liability. All images, including features, finishes, furnishings, view and scale are illustrative only. Final areas, orientation, dimensions, layout and materials may differ from those stated.

PORT DE LA MER Le Ciel

3 BEDROOM BUILDING 1 APARTMENT TYPE 3A
- LEVEL 1







UNIT NO.	85.0	JITE REA	500000	CONY REA	TOTAL AREA	
	SQM	SQFT	SQM	SQFT	SQM	SQFT
106	181.59	1954.62	31.71	341.32	213.30	2295.94

04 05 06 07 08 03 02 01 × 10 09

04 05 06 07 08 03 02 01 10 09

05 06 07 08 09 04 03 02 01 12 1110

BEDROOM 2

MASTER BEDROOM 3.9m X 6.3m

WC 22m X 1.1m

BATHROOM 3.4m X 1.8m BEDROOM 3

MAID'S ROOM 2.9m X 1.9m

LEVEL 6

LEVEL 5

LEVEL 4

LEVEL 3

LEVEL 2

05 06 07 08 09 04 03 02 01 12 1110 3 BEDROOM BUILDING 1 APARTMENT TYPE 4 LEVEL 1,2,3,4,5,6



UNIT NO.).	SUITE AREA		BALCONY AREA		TOTAL AREA	
			SQM	SQFT	SQM	SQFT	SQM	SQFT
107			199.72	2149.77	15.93	171.47	215.65	2321.24
207	307	407	400.04	1 2150.74	45.00	474 47	045.74	2322.21
506	606		199.81		15.93	171.47	215.74	

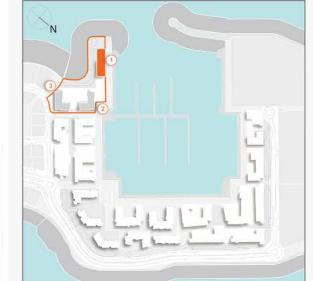
Disclaimer: Plans, details and unit orientation included are indicative only and are subject to change by the developer/seller at its sole discretion without notice and/or liability. All images, including features, finishes, furnishings, view and scale are illustrative only. Final areas, orientation, dimensions, layout and materials may differ from those stated.

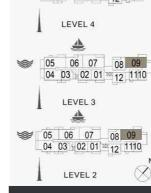
POWDER ROOM 1.6m X 1.9m

PORT DE LA MER Le Ciel

3 BEDROOM BUILDING 1 - APARTMENT TYPE 5 LEVEL 2,3,4

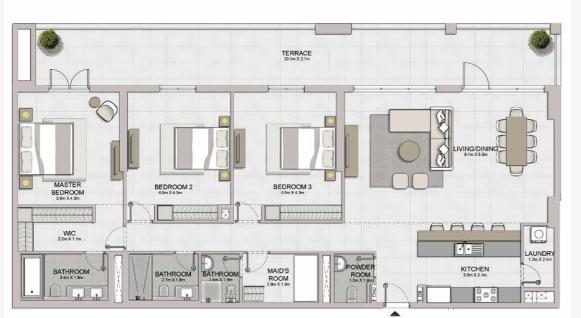


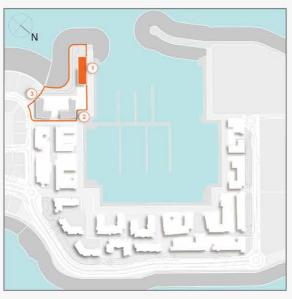




UNIT NO.		550	JITE REA	BALCONY AREA		TOTAL AREA		
			SQM	SQFT	SQM	SQFT	SQM	SQFT
209	309	409	173.39	1866.35	18.83	202.68	192.22	2069.04

3 BEDROOM BUILDING 1 APARTMENT TYPE 5A - LEVEL 1





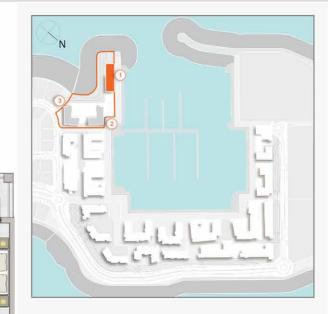
UNIT NO.	SUITE AREA		BALCONY AREA		TOTAL AREA	
	SQM	SQFT	SQM	SQFT	SQM	SQFT
109	173.38	1866.25	47.02	506.12	220.40	2372.3

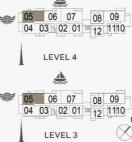
Disclaimer: Plans, details and unit orientation included are indicative only and are subject to change by the developer/seller at its sole discretion without notice and/or liability. All images, including features, finishes, furnishings, view and scale are illustrative only. Final areas, orientation, dimensions, layout and materials may differ from those stated.

PORT DE LA MER Le Ciel

3 BEDROOM BUILDING 1 APARTMENT TYPE 6 LEVEL 3,4







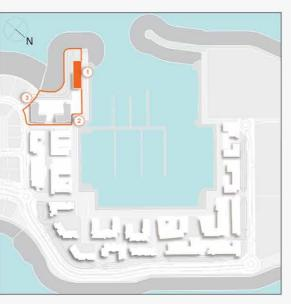
UNIT NO.		1 22	SUITE AREA		BALCONY AREA		TOTAL AREA	
		SQM	SQFT	SQM	SQFT	SQM	SQFT	
305	405	185.47	1996.38	48.22	519.04	233.69	2515.42	

LEVEL 4

LEVEL 3

3 BEDROOM BUILDING 1 APARTMENT TYPE 7
- LEVEL 3,4





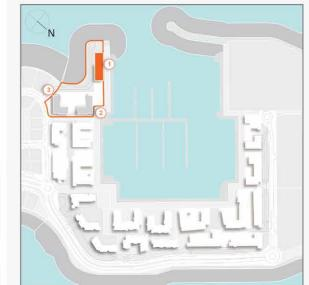
	UNIT NO.	920	SUITE AREA		BALCONY AREA		TOTAL AREA	
		SQM	SQFT	SQM	SQFT	SQM	SQFT	
306	406	148.31	1596.40	7.65	82.34	155.96	1678.74	

Disclaimer: Plans, details and unit orientation included are indicative only and are subject to change by the developer/seller at its sole discretion without notice and/or liability. All images, including features, finishes, furnishings, view and scale are illustrative only. Final areas, orientation, dimensions, layout and materials may differ from those stated.

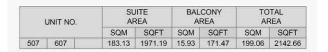
PORT DE LA MER Le Ciel

3 BEDROOM BUILDING 1 APARTMENT TYPE 8 LEVEL 5,6





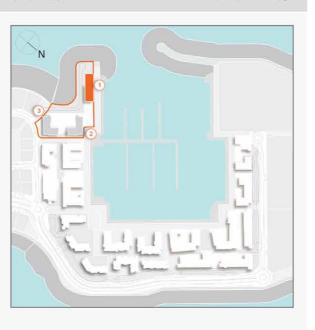




LEVEL 5

3 BEDROOM BUILDING 1 APARTMENT TYPE 9
- LEVEL 5,6





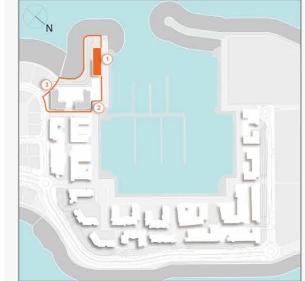
UNIT NO.		950	JITE REA	BALCONY AREA		TOTAL AREA	
		SQM	SQFT	SQM	SQFT	SQM	SQFT
508	608	174.25	1875.61	61.91	666.39	236.16	2542.01


Disclaimer: Plans, details and unit orientation included are indicative only and are subject to change by the developer/seller at its sole discretion without notice and/or liability. All images, including features, finishes, furnishings, view and scale are illustrative only. Final areas, orientation, dimensions, layout and materials may differ from those stated.

PORT DE LA MER Le Ciel

4 BEDROOM BUILDING 1 APARTMENT TYPE 1
LEVEL 5

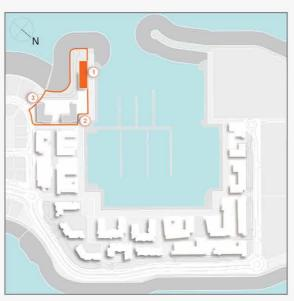






4 BEDROOM BUILDING 1 APARTMENT TYPE 2
- LEVEL 6





UNIT NO.	SUITE AREA		BALCONY AREA		TOTAL AREA	
	SQM	SQFT	SQM	SQFT	SQM	SQFT
603	247.01	2658.79	48.72	524.42	295.73	3183.2

Disclaimer: Plans, details and unit orientation included are indicative only and are subject to change by the developer/seller at its sole discretion without notice and/or liability. All images, including features, finishes, furnishings, view and scale are illustrative only. Final areas, orientation, dimensions, layout and materials may differ from those stated.

PORT DE LA MER Le Ciel

4 BEDROOM BUILDING 1 APARTMENT TYPE 3
LEVEL 7



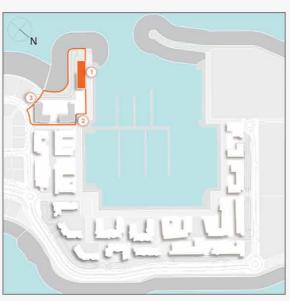




UNIT NO.	8535	JITE REA	500000	CONY REA	TOTAL AREA	
	SQM	SQFT	SQM	SQFT	SQM	SQFT
704	221.89	2388.40	71.01	764.35	292.90	3152.75

4 BEDROOM BUILDING 1 APARTMENT TYPE 4
- LEVEL 8





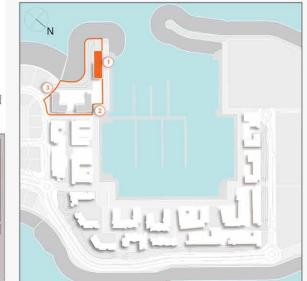
UNIT NO.	990	JITE REA	BALCONY AREA		TOTAL AREA	
	SQM	SQFT	SQM	SQFT	SQM	SQFT
803	221.89	2388.40	31.10	334.76	252.99	2723.16

Disclaimer: Plans, details and unit orientation included are indicative only and are subject to change by the developer/seller at its sole discretion without notice and/or liability. All images, including features, finishes, furnishings, view and scale are illustrative only. Final areas, orientation, dimensions, layout and materials may differ from those stated.

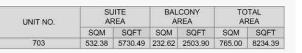
PORT DE LA MER Le Ciel

5 BEDROOM BUILDING 1 APARTMENT TYPE 1-LL - LEVEL 7







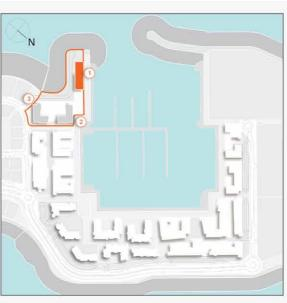


LEVEL 8

5 BEDROOM BUILDING 1

APARTMENT TYPE 1-UL LEVEL 8





822	JITE REA	20000	CONY	7600	EA SQFT	TOTAL AREA	
SQM	SQFT	SQM	SQFT	SQM	SQFT		
532.38	5730.49	232.62	2503.90	765.00	8234.39		

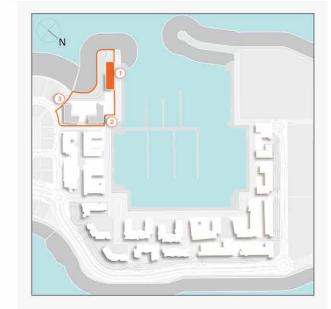
Disclaimer: Plans, details and unit orientation included are indicative only and are subject to change by the developer/seller at its sole discretion without notice and/or liability. All images, including features, finishes, furnishings, view and scale are illustrative only. Final areas, orientation, dimensions, layout and materials may differ from those stated.

PORT DE LA MER Le Ciel

5 BEDROOM **BUILDING 1**

APARTMENT TYPE 1-RF LEVEL RF





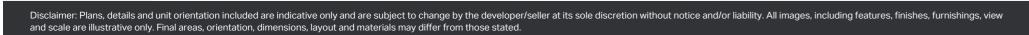


UNIT NO.	553	JITE REA	0.000	CONY REA	TOTAL AREA		
	SQM	SQFT	SQM	SQFT	SQM	SQFT	
703	532.38	5730.49	232.62	2503.90	765.00	8234.39	

5 BEDROOM BUILDING 1 APARTMENT TYPE 2-LL
- LEVEL 7



UNIT NO.	550	JITE REA	20000	CONY	TOTAL AREA		
	SQM	SQFT	SQM	SQFT	SQM	SQFT	
705	654.72	7047.35	397.25	4275.96	1051.97	11323.31	



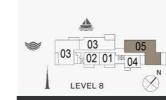
PROVISION FOR LIFT

PORT DE LA MER Le Ciel

5 BEDROOM BUILDING 1 APARTMENT TYPE 2-UL
- LEVEL 8



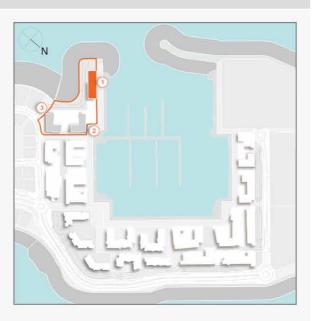




UNIT NO.	1 57.5	JITE REA	0.000	CONY REA	TOTAL AREA		
	SQM	SQFT	SQM	SQFT	SQM	SQFT	
705	654.72	7047.35	397.25	4275.96	1051.97	11323.31	

5 BEDROOM BUILDING 1 APARTMENT TYPE 2-RF - LEVEL RF





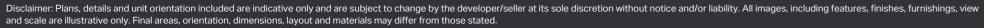
UNIT NO.	SUITE AREA		BALCONY AREA		TOTAL AREA	
	SQM	SQFT	SQM	SQFT	SQM	SQFT
705	654.72	7047.35	397.25	4275.96	1051.97	11323.3



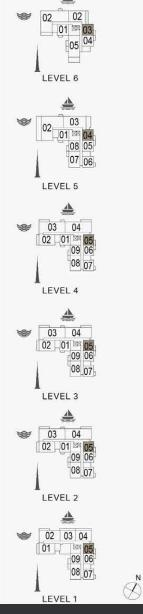
TOTAL
AREA
GM SQFT
51.97 11323.31



BUILDING 2



1 BEDROOM APARTMENT TYPE 1
BUILDING 2 - LEVEL 1, 2, 3, 4, 5, 6



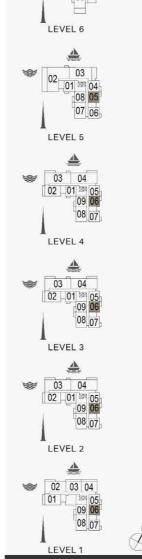




ī	JNIT NO) <u>.</u>	SUITE		BALCONY AREA		TOTAL AREA	
		SQM	SQFT	SQM	SQFT	SQM	SQFT	
105	205	305	69.03	743.03	5.41	58.23	74.44	801.27
405		09.03	743.03	5.41	30.23	74.44	801.21	
504		69.20	744.86	5.41	58.23	74.61	803.10	
603		69.15	744.32	5.41	58.23	74.56	802.56	

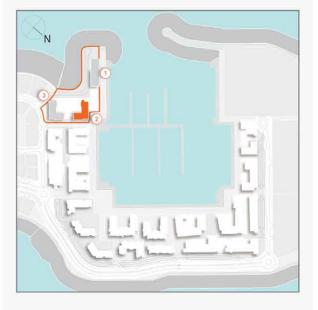
Disclaimer: Plans, details and unit orientation included are indicative only and are subject to change by the developer/seller at its sole discretion without notice and/or liability. All images, including features, finishes, furnishings, view and scale are illustrative only. Final areas, orientation, dimensions, layout and materials may differ from those stated.

PORT DE LA MER Le Ciel



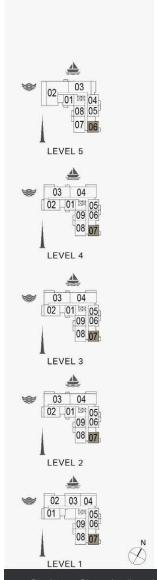






UNIT NO.			JITE REA		CONY REA	TOTAL AREA	
		SQM	SQFT	SQM	SQFT	SQM	SQFT
106 206		69.04	743.14	5.41	58.23	74.45	801.37
		69.05	743.25	5.41	58.23	74.46	801.48
306	406	69.03	743.03	5.41	58.23	74.44	801.27
505	604	69.02	742.93	5.41	58.23	74.43	801.16

1 BEDROOM APARTMENT TYPE 3
BUILDING 2 - LEVEL 1, 2, 3, 4, 5



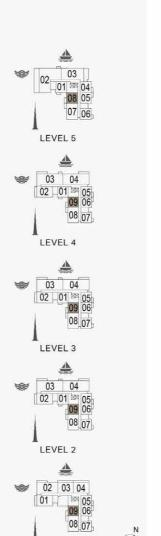




ı	JNIT NO	i,	SUITE AREA		BALCONY AREA		TOTAL AREA	
			SQM	SQFT	SQM	SQFT	SQM	SQFT
107	207	307	68.84	740.99	4 27	45.96	73.11	786 95
407	506		00.04	740.99	4.21	40.90	7.5.11	700.93

Disclaimer: Plans, details and unit orientation included are indicative only and are subject to change by the developer/seller at its sole discretion without notice and/or liability. All images, including features, finishes, furnishings, view and scale are illustrative only. Final areas, orientation, dimensions, layout and materials may differ from those stated.

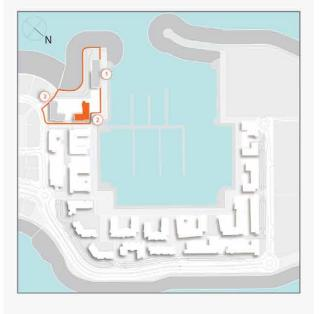
PORT DE LA MER Le Ciel



LEVEL 1

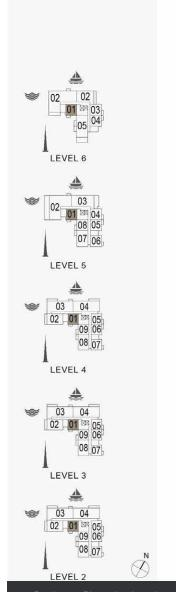


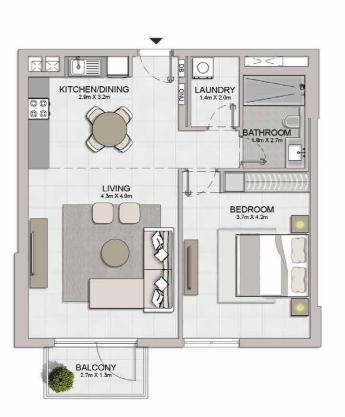


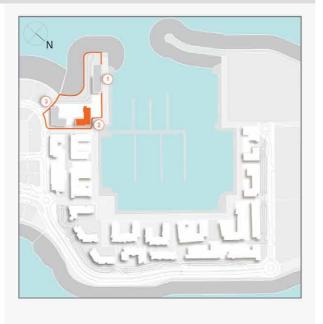


1	JNIT NO) <u>.</u>	100	JITE REA		CONY REA	TOTAL AREA	
			SQM	SQFT	SQM	SQFT	SQM	SQFT
109	209	309	00.00	741.63	6.99	75.24	75.89	816.87
409	508		68.90		6.99	75.24	75.69	

1 BEDROOM APARTMENT TYPE 5
BUILDING 2 - LEVEL 2, 3, 4, 5, 6







3	UNIT NO	١.	SUITE AREA		2000000	CONY	TOTAL AREA	
			SQM	SQFT	SQM	SQFT	SQM	SQFT
201		69.00	742.71	4.27	45.96	73.27	788.67	
301	401	501	68 99	742 60	4.07	45.00	73.26	788.56
	601		00.99	742.00	4.27	45.96	13.20	700.00

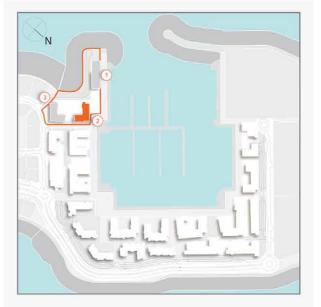
Disclaimer: Plans, details and unit orientation included are indicative only and are subject to change by the developer/seller at its sole discretion without notice and/or liability. All images, including features, finishes, furnishings, view and scale are illustrative only. Final areas, orientation, dimensions, layout and materials may differ from those stated.

PORT DE LA MER Le Ciel

LEVEL 2







UNIT NO.		SUITE AREA			CONY	TOTAL AREA	
		SQM	SQFT	SQM	SQFT	SQM	SQFT
101	202	105.87	1139.58	13.97	150.37	119.84	1289.95
302	402	105.88	1139.68	13.97	150.37	119.85	1290.05

TERRACE 8.0m X 1.5m

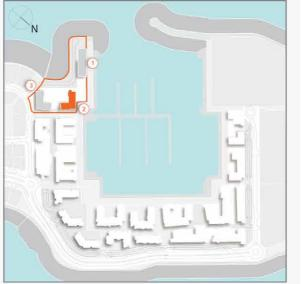
KITCHEN 3.9m X 2.8m

MAID'S ROOM

2 BEDROOM APARTMENT TYPE 2 BUILDING 2 - LEVEL 1



BATHROOM 3.4m X 1.8m



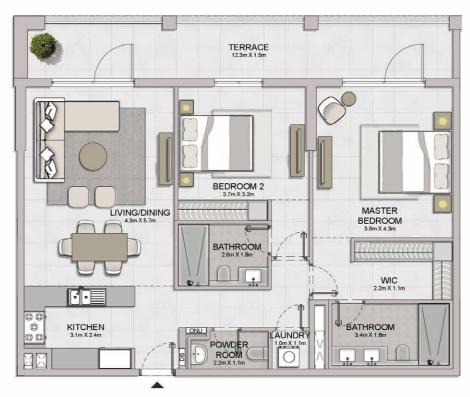
₩ 02	2 03 04	
01	05	
T	09 06	
1	08 07	
A LE	VEL 1	Q

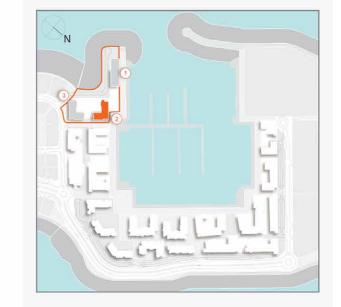
UNIT NO.	1 20	JITE REA	2000203	CONY	700	TAL REA
	SQM	SQFT	SQM	SQFT	SQM	SQFT
102	143.78	1547.64	14.02	150.91	157.80	1698.55

Disclaimer: Plans, details and unit orientation included are indicative only and are subject to change by the developer/seller at its sole discretion without notice and/or liability. All images, including features, finishes, furnishings, view and scale are illustrative only. Final areas, orientation, dimensions, layout and materials may differ from those stated.

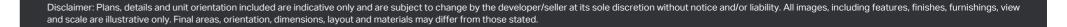
PORT DE LA MER Le Ciel





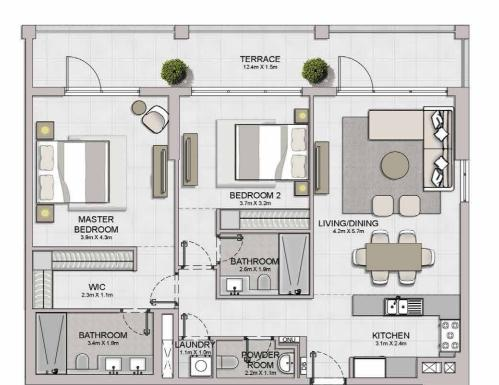


UNIT NO.		SUITE AREA	BALCONY AREA		TOTAL AREA	
	SQM	SQFT	SQM	SQFT	SQM	SQF
103	104.46	1124.40	21.74	234.01	126.20	1358.



2 BEDROOM BUILDING 2 - LEVEL 1

APARTMENT TYPE 4

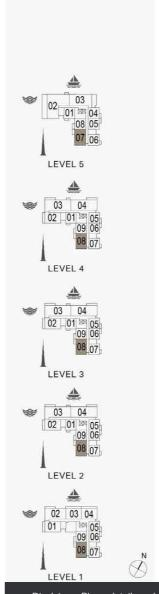




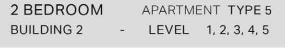
UNIT NO.	SUITE AREA		BALCONY AREA		TOTAL AREA	
	SQM	SQFT	SQM	SQFT	SQM	SQFT
104	103.95	1118.91	21.65	233.04	125.60	1351.95

Disclaimer: Plans, details and unit orientation included are indicative only and are subject to change by the developer/seller at its sole discretion without notice and/or liability. All images, including features, finishes, furnishings, view and scale are illustrative only. Final areas, orientation, dimensions, layout and materials may differ from those stated.

PORT DE LA MER Le Ciel



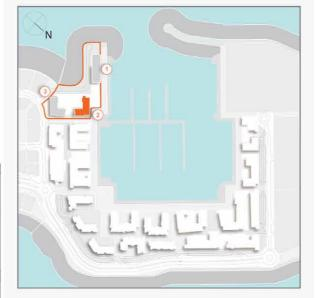






1	JNIT NO),		JITE REA		CONY REA	07	TAL REA
			SQM	SQFT	SQM	SQFT	SQM	SQFT
108	208	308	104 40	1123.75	6.99	75.24	111.39	1198 99
408		104.40	1123.75	6.99	15.24	111.39	1196.99	
	507		104.83	1128.38	6.99	75.24	111.82	1203.62

2 BEDROOM APARTMENT TYPE 6
BUILDING 2 - LEVEL 5



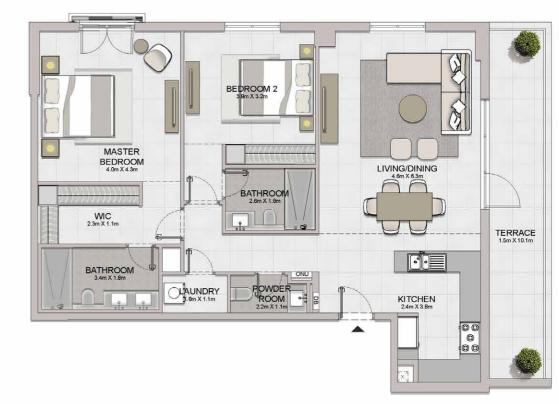
MASTER BEDROOM 2 38m X 4.3m	DINING 4 day A San	•
	TERRER TE	RRACE 5m X 9. 2m
BATHROOM LANDRY LANDRY 2/m x 1 sm POWDER ROOM 1 2/m x 1 sm POWDER ROOM	MAIDS ROOM 18m/x 27m KITCHEN 37m X 28m	•
•	BATHROOM TERRA 1 Sm X 1 Sm 2 Am X 2	ICE 8m

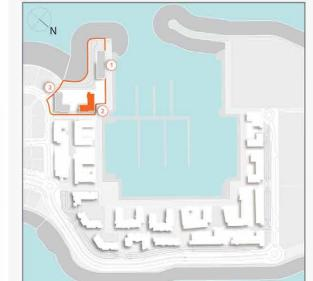
UNIT NO.	1 20	JITE REA	2000203	CONY REA	TOTAL AREA	
	SQM	SQFT	SQM	SQFT	SQM	SQFT
503	147.69	1589.72	35.70	384.27	183.39	1973.99

Disclaimer: Plans, details and unit orientation included are indicative only and are subject to change by the developer/seller at its sole discretion without notice and/or liability. All images, including features, finishes, furnishings, view and scale are illustrative only. Final areas, orientation, dimensions, layout and materials may differ from those stated.

PORT DE LA MER Le Ciel

2 BEDROOM APARTMENT TYPE 7
BUILDING 2 - LEVEL 6



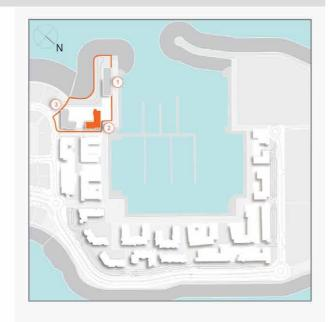




UNIT NO.		SUITE		BALCONY AREA		TOTAL AREA	
	SQM	SQFT	SQM	SQFT	SQM	SQFT	
602	114.35	1230.85	17.64	189.88	131.99	1420.73	



2 BEDROOM APARTMENT TYPE 8
BUILDING 2 - LEVEL 6



UNIT NO.	1000	SUITE AREA		CONY	TOTAL AREA	
	SQM	SQFT	SQM	SQFT	SQM	SQFT
605	140.67	1514.16	47.06	506.55	187.73	2020.71

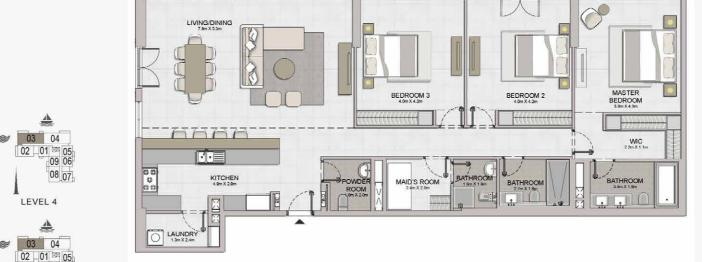
Disclaimer: Plans, details and unit orientation included are indicative only and are subject to change by the developer/seller at its sole discretion without notice and/or liability. All images, including features, finishes, furnishings, view and scale are illustrative only. Final areas, orientation, dimensions, layout and materials may differ from those stated.

PORT DE LA MER Le Ciel

LEVEL 3

3 BEDROOM APARTMENT TYPE 1
BUILDING 2 - LEVEL 2, 3, 4



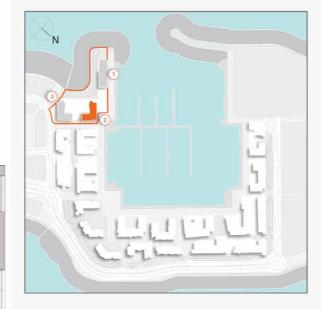


UNIT NO.		i.	1	SUITE AREA		BALCONY AREA		DTAL REA
			SQM	SQFT	SQM	SQFT	SQM	SQFT
203	303	403	178.42	1920.50	18.29	196.87	196.71	2117.37

08 07

LEVEL 3

3 BEDROOM APARTMENT TYPE 2
BUILDING 2 - LEVEL 2, 3, 4



		F-1			
<u> </u>	MASTER REDECOM	BEDROOM 2 Adm A.4.m	BEDROOM 3 40m X4 3m		IVING/DINING 7.5m x 5.0m
	BEDROOM 3.9m X 4.9m				
03 04 05 05					
09 06	WIC 2.2m X 1.1m				
08 07	6	(h) (h) (h)			LAUNDRY 13m X 28m
LEVEL 4	BATHROOM	BATHROOM BATHROOM	MAID'S ROOM POWDER ROOM	к	TCHEN Sm X3.1m
LEVEL 4	3.4m X 1.9m	BATHROOM 27m X 1 8m 1,7m X 1 9m	1.8m X 1.8m (-)	P FILE	<u> </u>
A		2 1 1 1 1 1 1 1 1 1 1 1 1 1 1 1 1 1 1 1		1 1	
₩ 03 04				_	
02 01 05					

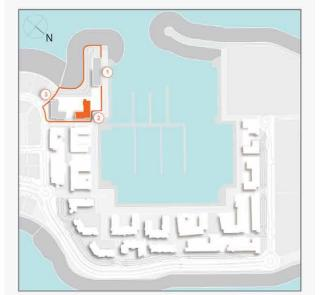
	UNIT NO.		100	SUITE AREA		BALCONY AREA		TOTAL AREA	
			SQM	SQFT	SQM	SQFT	SQM	SQFT	
204	304	404	173.86	1871.41	13.97	150.37	187.83	2021.79	

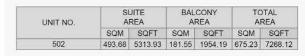
Disclaimer: Plans, details and unit orientation included are indicative only and are subject to change by the developer/seller at its sole discretion without notice and/or liability. All images, including features, finishes, furnishings, view and scale are illustrative only. Final areas, orientation, dimensions, layout and materials may differ from those stated.

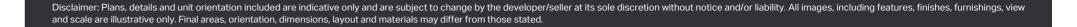
PORT DE LA MER Le Ciel



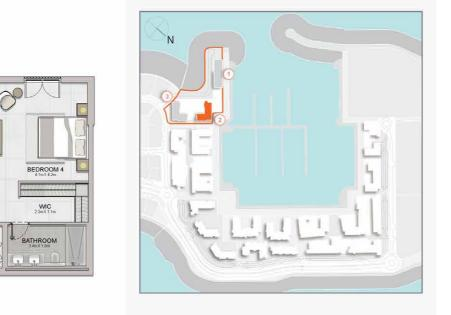








BUILDING 2 - LEVEL 6



BATUROOM	
BATHROOM AlmX2m	
TERRACE 6 GMX 2 20	
0.6m/x22m	

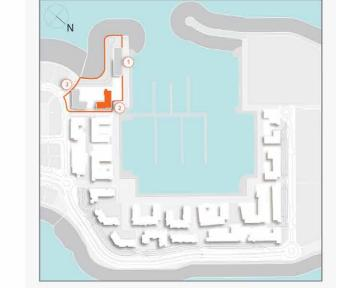
MASTER BEDROOM

UNIT NO.		JITE REA	BALCONY AREA		TOTAL AREA	
	SQM	SQFT	SQM	SQFT	SQM	SQFT
502	493.68	5313.93	181.55	1954.19	675.23	7268.12

5 BEDROOM APARTMENT TYPE 1 PORT DE LA MER Le Ciel

5 BEDROOM APARTMENT TYPE 1 BUILDING 2 - LEVEL 7







UNIT NO.		JITE REA	20000000	CONY	TOTAL AREA	
	SQM	SQFT	SQM	SQFT	SQM	SQFT
502	493.68	5313.93	181.55	1954.19	675.23	7268.12

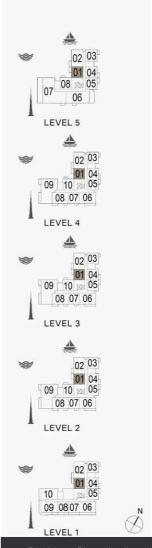
Disclaimer: Plans, details and unit orientation included are indicative only and are subject to change by the developer/seller at its sole discretion without notice and/or liability. All images, including features, finishes, furnishings, view and scale are illustrative only. Final areas, orientation, dimensions, layout and materials may differ from those stated.



1 BEDROOM
BUILDING 3

APARTMENT TYPE 1
- LEVEL 1, 2, 3, 4, 5



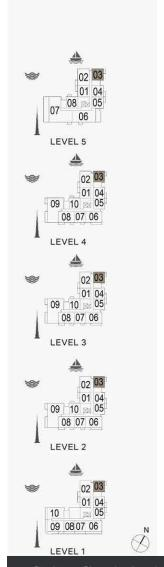






UNIT NO. SUITE AREA				20000000	CONY REA	TOTAL AREA		
			SQM	SQFT	SQM	SQFT	SQM	SQFT
101	201	301	60.64	738.51	6.00	75.24	75.60	813.75
401	501		68.61		6.99			

1 BEDROOM APARTMENT TYPE 2
BUILDING 3 - LEVEL 1, 2, 3, 4, 5



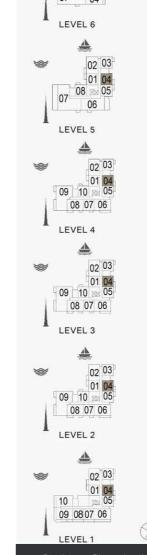




i	UNIT NO.	NIT NO. SUITE AREA			CONY	TOTAL AREA		
		SQM	SQFT	SQM	SQFT	SQM	SQFT	
	103	68.58	738.19	4.27	45.96	72.85	784.15	
	203	68.65	738.94	4.27	45.96	72.92	784.90	
303	403	68.64	738.83	4.27	45.96	72.91	784.80	
	503	68.63	738.73	4.27	45.96	72.9	784.69	

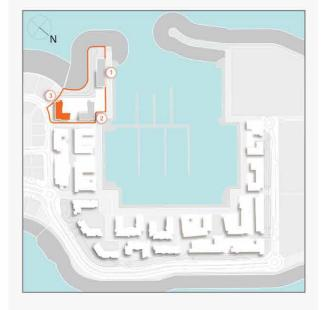
Disclaimer: Plans, details and unit orientation included are indicative only and are subject to change by the developer/seller at its sole discretion without notice and/or liability. All images, including features, finishes, furnishings, view and scale are illustrative only. Final areas, orientation, dimensions, layout and materials may differ from those stated.

PORT DE LA MER Le Ciel



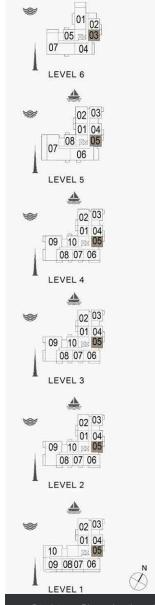




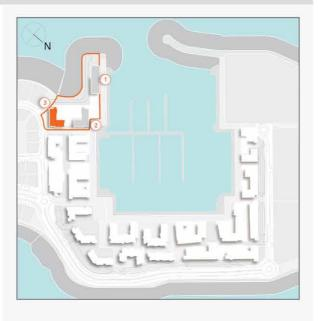


UNIT NO.			JITE REA	37533376	CONY	TOTAL AREA		
			SQM	SQFT	SQM	SQFT	SQM	SQFT
104		68.79	740.45	5.41	58.23	74.20	798.68	
204	304	404	COOF	744.40	5.44	50.00	74.26	799.33
504	602		68.85	741.10	5.41	58.23	74.26	

1 BEDROOM APARTMENT TYPE 4 **BUILDING 3** - LEVEL 1, 2, 3, 4, 5, 6







- 10	UNIT NO.	100	SUITE AREA		BALCONY AREA		TAL REA
		SQM	SQFT	SQM	SQFT	SQM	SQFT
105	205	68.82	740.77	5.42	58.34	74.24	799.11
305	405	68.82	740.77	5.41	58.23	74.23	799.01
505	603	68.85	741.10	5.41	58.23	74.26	799.33

Disclaimer: Plans, details and unit orientation included are indicative only and are subject to change by the developer/seller at its sole discretion without notice and/or liability. All images, including features, finishes, furnishings, view and scale are illustrative only. Final areas, orientation, dimensions, layout and materials may differ from those stated.

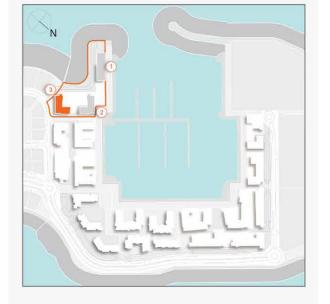
PORT DE LA MER Le Ciel

LEVEL 4

LEVEL 3







,	UNIT NO.	1000	JITE REA	-	CONY	TOTAL AREA	
		SQM	SQFT	SQM	SQFT	SQM	SQFT
207 307		68.88	741.42	4.27	45.96	73.15	787.38
	407	68.90	741.63	4.27	45.96	73.17	787.60

1 BEDROOM APARTMENT TYPE 5A
BUILDING 3 - LEVEL 1

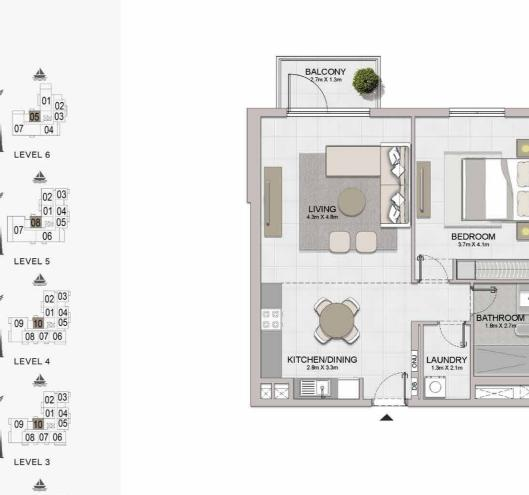




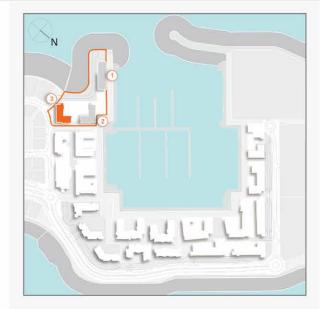
ı	JNIT NO.	1000	JITE REA	1,750,170	CONY	TOTAL AREA	
		SQM	SQFT	SQM	SQFT	SQM	SQFT
107	108	68.88	741.42	14.49	155.97	83.37	897.39

Disclaimer: Plans, details and unit orientation included are indicative only and are subject to change by the developer/seller at its sole discretion without notice and/or liability. All images, including features, finishes, furnishings, view and scale are illustrative only. Final areas, orientation, dimensions, layout and materials may differ from those stated.

PORT DE LA MER Le Ciel



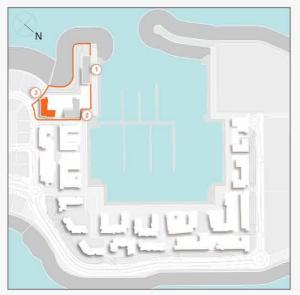




į	JNIT NO).	10000	SUITE AREA		BALCONY AREA		TOTAL AREA	
			SQM	SQFT	SQM	SQFT	SQM	SQFT	
210	310	410	68.82	740.77	4.07	45.96	73.09	786.73	
508	605		00.02	740.77	4.27	45.96	73.09	700.73	

2 BEDROOM APARTMENT TYPE 1
BUILDING 3 - LEVEL 1, 2, 3, 4, 5






i	UNIT NO),	10000	JITE REA	200000	CONY	1500	TAL REA
			SQM	SQFT	SQM	SQFT	SQM	SQFT
102	202		104.19	1121.49	6.98	75.13	111.17	1196.62
302	402	502	104.20	1121.60	6.99	75.24	111.19	1196.84

Disclaimer: Plans, details and unit orientation included are indicative only and are subject to change by the developer/seller at its sole discretion without notice and/or liability. All images, including features, finishes, furnishings, view and scale are illustrative only. Final areas, orientation, dimensions, layout and materials may differ from those stated.

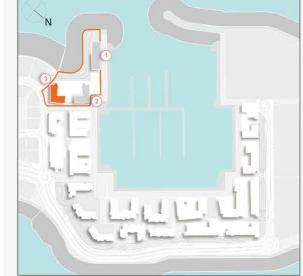
PORT DE LA MER Le Ciel





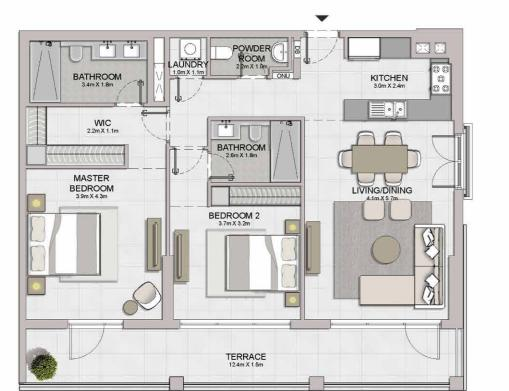


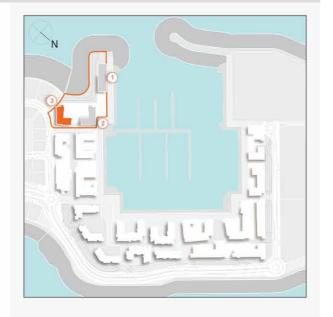




i	JNIT NO.	1000	JITE REA	2000	CONY REA	TOTAL		
		SQM	SQFT	SQM	SQFT	SQM	SQFT	
206	406	104.17	1121.28	13.97	150.37	118.14	1271.65	
306		104.17	1121.28	13.98	150.48	118.15	1271.76	

2 BEDROOM APARTMENT TYPE 2A
BUILDING 3 - LEVEL 1



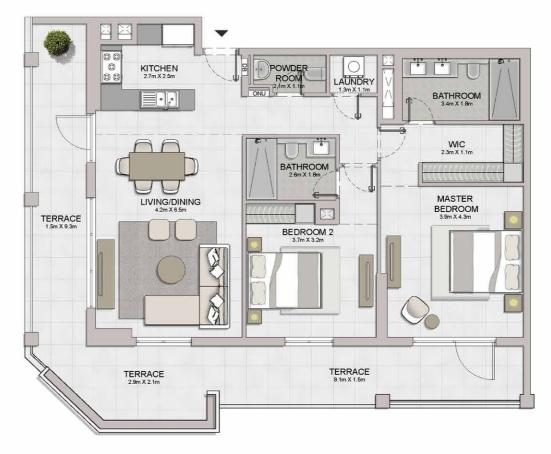


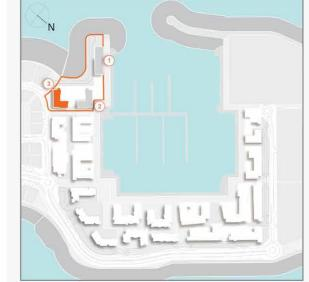
UNIT NO.	SUITE AREA		BALCONY AREA		TOTAL AREA	
	SQM	SQFT	SQM	SQFT	SQM	SQFT
106	104.23	1121.92	21.65	233.04	125.88	1354.96

Disclaimer: Plans, details and unit orientation included are indicative only and are subject to change by the developer/seller at its sole discretion without notice and/or liability. All images, including features, finishes, furnishings, view and scale are illustrative only. Final areas, orientation, dimensions, layout and materials may differ from those stated.

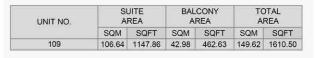
PORT DE LA MER Le Ciel

2 BEDROOM APARTMENT TYPE 3
BUILDING 3 - LEVEL 1







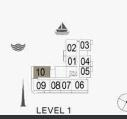


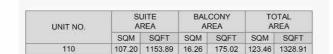
2 BEDROOM BUILDING 3 - LEVEL 1

APARTMENT TYPE 4









Disclaimer: Plans, details and unit orientation included are indicative only and are subject to change by the developer/seller at its sole discretion without notice and/or liability. All images, including features, finishes, furnishings, view and scale are illustrative only. Final areas, orientation, dimensions, layout and materials may differ from those stated.

LAUNDRY 0.9m X 1.1m

BEDROOM 2 3.8m X 3.2m

BATHROOM

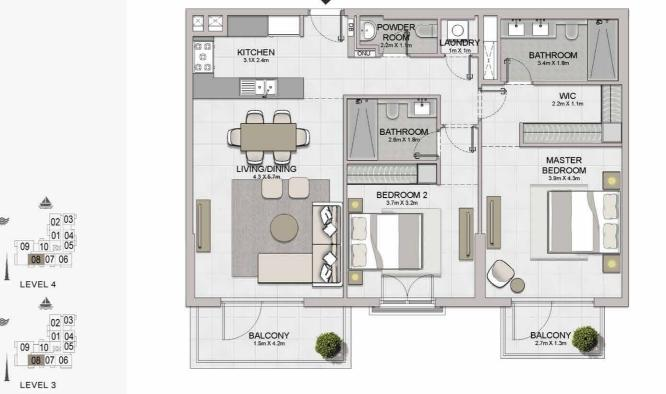
LIVING/DINING 4.2m X 6.5m

KITCHEN 2.7m X 2.7m

TERRACE 1.5m X 9.3m

PORT DE LA MER Le Ciel



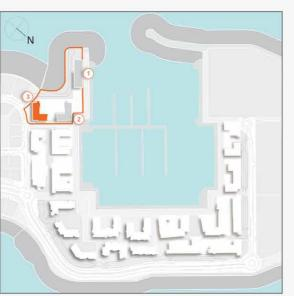




ı	UNIT NO.		SUITE AREA		BALCONY AREA		TOTAL AREA	
			SQM	SQFT	SQM	SQFT	SQM	SQFT
208	308	408	104.13	1120.85	11.60	124.86	115.73	1245.7

2 BEDROOM APARTMENT TYPE 6
BUILDING 3 - LEVEL 5





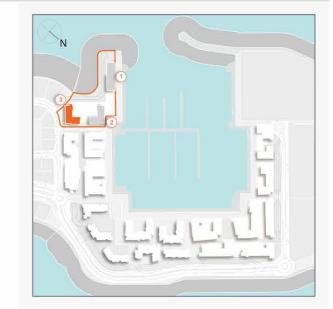
UNIT NO.	SUITE AREA		BALCONY AREA		TOTAL AREA	
	SQM	SQFT	SQM	SQFT	SQM	SQFT
506	147.68	1589.61	40.40	434.86	188.08	2024.48

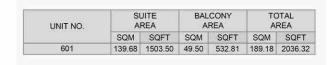
Disclaimer: Plans, details and unit orientation included are indicative only and are subject to change by the developer/seller at its sole discretion without notice and/or liability. All images, including features, finishes, furnishings, view and scale are illustrative only. Final areas, orientation, dimensions, layout and materials may differ from those stated.

PORT DE LA MER Le Ciel



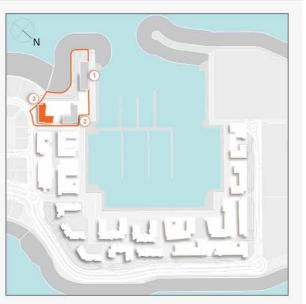
2 BEDROOM APARTMENT TYPE 7
BUILDING 3 - LEVEL 6





2 BEDROOM APARTMENT TYPE 8
BUILDING 3 - LEVEL 6





UNIT NO.	SUITE AREA		BALCONY AREA		TOTAL AREA	
	SQM	SQFT	SQM	SQFT	SQM	SQFT
604	112.80	1214.17	14.32	154.14	127.12	1368.3

Disclaimer: Plans, details and unit orientation included are indicative only and are subject to change by the developer/seller at its sole discretion without notice and/or liability. All images, including features, finishes, furnishings, view and scale are illustrative only. Final areas, orientation, dimensions, layout and materials may differ from those stated.

PORT DE LA MER Le Ciel

LEVEL 3





APARTMENT TYPE 1

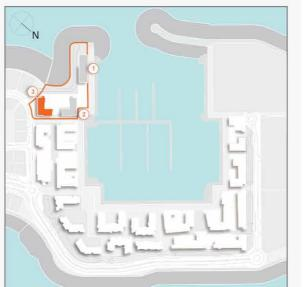
3 BEDROOM



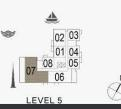
į	JNIT NO.	. 7.22		SUITE BALCONY AREA AREA		TOTAL AREA	
		SQM	SQFT	SQM	SQFT	SQM	SQFT
	209	195.12	2100.25	21.30	229.27	216.42	2329.53
309	409	195.11	2100.15	21.30	229.27	216.41	2329.42

5 BEDROOM APARTMENT TYPE 1
BUILDING 3 - LEVEL 5





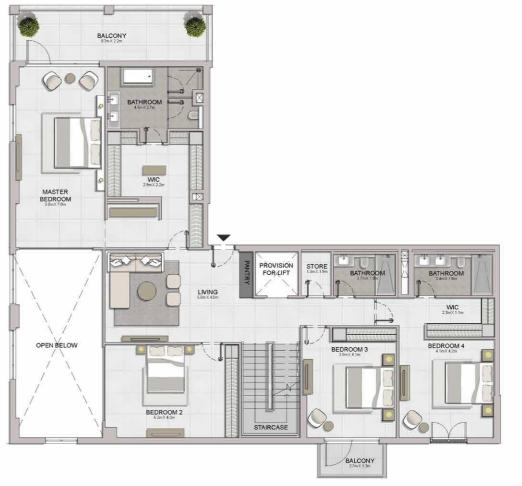
UNIT NO.	SUITE AREA		BALCONY AREA		TOTAL AREA	
	SQM	SQFT	SQM	SQFT	SQM	SQFT
507	492.10	5296.92	181.27	1951.17	673.37	7248.09



Disclaimer: Plans, details and unit orientation included are indicative only and are subject to change by the developer/seller at its sole discretion without notice and/or liability. All images, including features, finishes, furnishings, view and scale are illustrative only. Final areas, orientation, dimensions, layout and materials may differ from those stated.

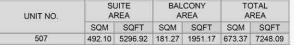
PORT DE LA MER Le Ciel

5 BEDROOM APARTMENT TYPE 1
BUILDING 3 - LEVEL 6







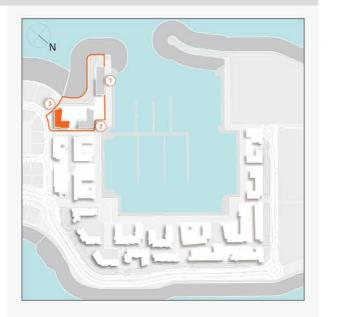


5 BEDROOM

APARTMENT TYPE 1

BUILDING 3 - LEVEL 7





UNIT NO.	100	SUITE AREA		BALCONY AREA		TAL REA
	SQM	SQFT	SQM	SQFT	SQM	SQFT
507	492.10	5296.92	181.27	1951.17	673.37	7248.09





